





Welcome

TAMAKI HERENGA WAKA

Paying tribute to the local culture, the hotel is inspired by the $M\bar{a}$ ori wharenui (house). Infusing local art and connecting with the local community to create an authentic Kiwi experience.






Welcome

LOBBY & RECEPTION







guest ROOMS

Stylish and spacious guest rooms







KING BED

Average size of room 47 sq. m / 506 sq. ft Twin bed configuration is available

KING BED WITH HARBOUR VIEW

Average size of room 47 sq. m / 506 sq. ft

Harbour views

Twin bed configuration available on request



TWIN BED

Average size of room 57 sq. m / 613 sq. ft

TWIN HARBOUR VIEW

Average size of room 57 sq. m / 613 sq. ft





KING BED DELUXE

KING BED WITH BALCONY

Average size of room 65 sq. m / 700 sq. ft

Average size of room 57 sq. m | 613 sq. ft Balcony 14 sq. m | 150 sq. ft





KING ROOF TOP BALCONY

KING ROOF TOP BALCONY HARBOUR VIEW

Average size of room 60 sq. m | 645 sq. ft With a balcony 14 sq. m | 151 sq. ft

Average size of room 60 sq. m | 645 sq. ft With a balcony 14 sq. m | 151 sq. ft Harbour views

PARK SUITE

Average size of Suite 71 sq. m / 765 sq. ft With a balcony 8 sq. m / 86 sq. ft





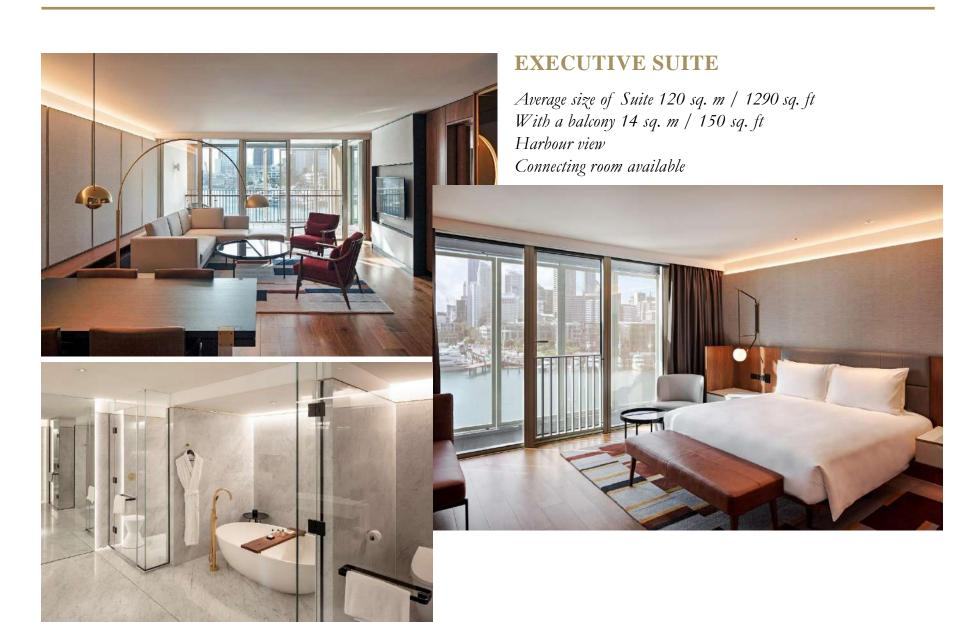
HARBOUR SUITE

Average size of Suite 71 sq. m / 765 sq. ft With a balcony 8 sq. m / 86 sq. ft Harbour view









EXECUTIVE ROOFTOP SUITE

Corner Suite

Average size of Suite 120 sq. m / 1290 sq. ft With a balcony 74 sq. m / 797 sq. ft

Harbour view

Connecting room available



CHAIRMAN'S SUITE

Rooftop


Average size of Suite 141 sq. m / 1518 sq. ft
With large balcony 106 sq. m / 1141 sq. ft
Harbour and city view
Connecting room available



PRESIDENTIAL SUITE

Rooftop

Average size of Suite 245 sq. m / 2637 sq. feet
Large balcony 125 sq. m / 1345 sq. feet
Harbour and city views
Connecting room available
Private elevator
Baby grand piano
Internal open air terrace
































THE HARBOUR ROOM Size: 326 sq. m / 3510 sq. ft

- Overlooking the Harbour and City Skyline
- Room can be split into three event spaces
- Ceremony Garden or Loft Kitchen available as pre-function space











- Pre-function space
- Internal atrium
- Natural light from skylights overhead








Size: 228 sq. m / 2554 sq. ft

- Pre-function space 53 sq. m / 570 sq. ft
- Full kitchen attached to function space
- Corner views Harbour and City Skyline
- Built in state-of-the-art AV







- Pre-function space (77 sq. m / 829 sq. ft)
- Full Kitchen in pre-function space
- Corner views Harbour and City Skyline
- External terrace available
- Lobby Level
- Built in state-of-the-art AV









THE BOARDROOM Size: 69 sq. m / 742 sq. ft Corner views Harbour and City Skyline External terrace

- Built in state-of-the-art AV







WAKA ROOFTOP Size: 195 sq. m / 2100 sq. ft

- Corner views of the Marina and City Skyline
- Rooftop space with external open air terrace
- Built in state-of-the-art AV







The Spa

FACILITIES

Fully equipped Fitness Centre
25m Infinity Pool
Indoor Hydrotherapy
Seven treatment rooms including couples suite
Steam Room & Himalayan Salt Sauna
Expansive outdoor terrace



Links: Photos / Video Content

PARK HYATT AUCKLAND $^{\text{m}}$